Arkansas State Board of Public Accountancy A Component Unit of the State of Arkansas

Financial Statements and Accountants' Reports

June 30, 2019

A Component Unit of the State of Arkansas

June 30, 2019

Contents

Independent Accountants' Report	1

Management Discussion and Analysis 3

Financial Statements

Statement of Net Position	8
Statement of Revenues, Expenses and Changes in Net Position	10
Statement of Cash Flows	12
Notes to Financial Statements	13

Required Supplementary Information

Schedule of the Board's Proportionate Share of the Net Pension Liability Arkansas Public Employees Retirement System	
Schedule of Contributions Arkansas Public Employees Retirement System	
Independent Accountants' Report on Internal Control over Financial Reporting and on Compliance and Other Matters Based on an Audit of Financial Statements Performed in Accordance with <i>Government Auditing</i> <i>Standards</i>	

Bell Foster Johnson & Watkins, LLP

Certified Public Accountants

Independent Accountants' Report

Board of Directors Arkansas State Board of Public Accountancy Little Rock, Arkansas

Report on the Financial Statements

We have audited the accompanying financial statements of the Arkansas State Board of Public Accountancy (the "Board"), a component unit of the State of Arkansas, which comprise the statement of net position as of June 30, 2019, and the related statements of revenues, expenses and changes in net position and cash flows for the year then ended and the related notes to the financial statements

Management's Responsibility for the Financial Statements

The Board's management is responsible for the preparation and fair presentation of these financial statements in accordance with accounting principles generally accepted in the United States of America; this includes the design, implementation, and maintenance of internal control relevant to the preparation and fair presentation of financial statements that are free from material misstatement, whether due to fraud or error.

Auditor's Responsibility

Our responsibility is to express an opinion on these financial statements based on our audit. We conducted our audit in accordance with auditing standards generally accepted in the United States of America and the standards applicable to financial audits contained in *Government Auditing Standards*, issued by the Comptroller General of the United States. Those standards require that we plan and perform the audit to obtain reasonable assurance about whether the financial statements are free from material misstatement.

An audit involves performing procedures to obtain audit evidence about the amounts and disclosures in the financial statements. The procedures selected depend on the auditor's judgment, including the assessment of the risks of material misstatement of the financial statements, whether due to fraud or error. In making those risk assessments, the auditor considers internal control relevant to the entity's preparation and fair presentation of the financial statements in order to design audit procedures that are appropriate in the circumstances, but not for the purpose of expressing an opinion on the effectiveness of the Board's internal control. Accordingly, we express no such opinion. An audit also includes evaluating the appropriateness of accounting policies used and the reasonableness of significant accounting estimates made by management, as well as evaluating the overall presentation of the financial statements.

We believe that the audit evidence we have obtained is sufficient and appropriate to provide a basis for our audit opinion.



Opinion

In our opinion, the financial statements referred to above present fairly, in all material respects, the financial position of the Board, as of June 30, 2019, and the changes in financial position and, cash flows for the year then ended in accordance with accounting principles generally accepted in the United States of America.

Other Matters

Required Supplementary Information

Accounting principles generally accepted in the United States of America require that the Schedule of the Board's Proportionate Share of the Net Pension Liability Arkansas Public Employees Retirement System and Schedule of Contributions Arkansas Public Employees Retirement System and Management's Discussion and Analysis be presented to supplement the basic financial statements. Such information, although not a part of the basic financial statements, is required by the Governmental Accounting Standards Board, who considers it to be an essential part of financial reporting for placing the basic financial statements in an appropriate operational, economic, or historical context. We have applied certain limited procedures to the required supplementary information in accordance with auditing standards generally accepted in the United States of America, which consisted of inquiries of management about the methods of preparing the information for consistency with management's responses to our inquiries, the basic financial statements, and other knowledge we obtained during our audit of the basic financial statements. We do not express an opinion or provide any assurance on the information because the limited procedures do not provide us with sufficient evidence to express an opinion or provide any assurance.

Other Reporting Required by Government Auditing Standards

In accordance with *Government Auditing Standards*, we have also issued our report dated September 18, 2020 on our consideration of the Board's internal control over financial reporting and on our tests of its compliance with certain provisions of laws, regulations, and contracts, and other matters. The purpose of that report is to describe the scope of our testing of internal control over financial reporting and compliance and the results of that testing, and not to provide an opinion on internal control over financial reporting or on compliance. That report is an integral part of an audit performed in accordance with *Government Auditing Standards* in considering the Board's internal control over financial reporting and compliance.

REIL FOSTER JOHNSON + WATKINS, LLP

Little Rock, Arkansas September 18, 2020

ARKANSAS STATE BOARD OF PUBLIC ACCOUNTANCY

Management's Discussion and Analysis

The following discussion and analysis of the financial performance of the Arkansas State Board of Public Accountancy (the Board), provides a narrative overview and analysis of the financial activities of the Board for the fiscal year ended June 30, 2019. This discussion and analysis is designed to assist the reader in focusing on the significant financial issues and activities and to identify any significant changes in financial position. We encourage readers to consider the information presented here in conjunction with the financial statements as a whole.

Financial Highlights

- Operating expenditures exceeded operating revenues by \$4,734
- Total Assets and deferred outflows of resources decreased by 2.1% ending the year with a balance of \$1,768,166.
- Total net position increased by \$27,228 or 2.9%.

Overview of the Financial Statements

The Arkansas State Board of Public Accountancy is a regulatory agency of the State of Arkansas. The Board's financial statements report only the financial activities of the Board, and do not include the government-wide financial statements of the State of Arkansas.

The Board has only one governmental fund which is the enterprise fund. This fund is reported using the accrual basis of accounting.

The *Statement of Net Position* presents information on the assets and liabilities at the end of the Board's fiscal year. The difference between assets and liabilities results in the total net position. Increases or decreases to the total net position may be a useful indicator of whether the financial position of the Board is improving or deteriorating. Total net position increases when revenues exceed expenditures.

The *Statement of Revenues, Expenditures, and Changes in Net Position* presents information showing how the Board's net position changed during the fiscal year. Generally, increases to the net position occur when revenues become measurable and available, while decreases in net position occur when expenditures are incurred, rather than when paid. However, some expenditures result in prepaid expenses. Prepaid expenses are reported as assets on the Statement of Net Position and are reported as expenses in the future when the prepayment is utilized.

The *Statement of Cash Flows* details how the cash balance changed from the beginning of the fiscal year until the end of the fiscal year. Cash provided by or used in operating activities and investing activities is presented, along with a reconciliation of operating income (loss) to the amount of cash provided by operating activities during the fiscal year.

The *Notes to Financial Statements* provide additional information that is essential to a full understanding of the data provided in the basic financial statements.

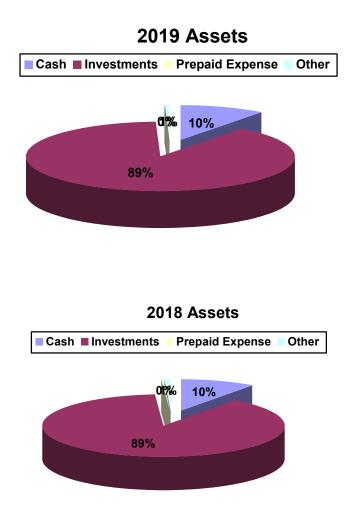
Financial Analysis

Generally, total net position is a useful indicator of a government entity's financial position. The Board's assets and deferred outflows of resources exceeded liabilities and deferred inflows of resources by \$978,679 at the close of the most recent fiscal year. This represents an increase of \$27,228 or 2.9% from the previous year.

Below is a condensed summary of the assets, liabilities and net position of the Board at June 30th of the current and preceding year:

	2019	2018
Current Assets	\$1,615,278	\$1,577,120
Capital Assets, net	9,023	14,249
Deferred Outflows of resources	143,865	214.847
Total Assets and Deferred		
Outflows of Resources	\$1,768,166	\$1,806,216
Current liabilities	160,754	167,754
Net Pension Liability	532,481	642,528
Accrued compensated absences	30,071	27,509
Total liabilities	\$723,306	\$837,791
Deferred Inflows of Resources - Pension	66,181	16,974
Net Position		
Net investment in capital assets	14,249	14,249
Unrestricted	964,430	937,202
Total Net Position	\$978,679	\$951,451
Total Liabilities, Deferred Inflows of Resources and Net Position	\$1,768,166	\$1,806,216
ixogoui cos ana 1 tot i ostavn	<i>\(\mathcal{\(\)}}}}}})}})}}}} \endrem\)</i>	φ 1,000,210

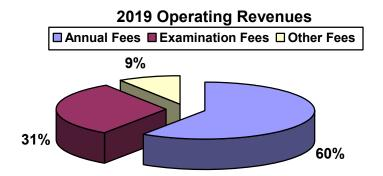
The largest portion of the Board's assets at 6-30-19 (73.5%) reflects its \$1,194,420 investment in United States Treasury bills. At 6-30-18, the Board's \$1,165,592 investment in US Treasury Bills made up 73.2% of its total assets.

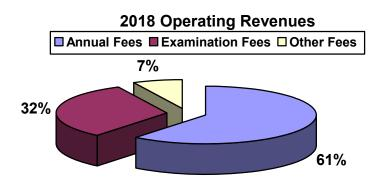


Below is a condensed summary of the Board's changes in net position for the year ended June 30[,] 2019 and 2018.

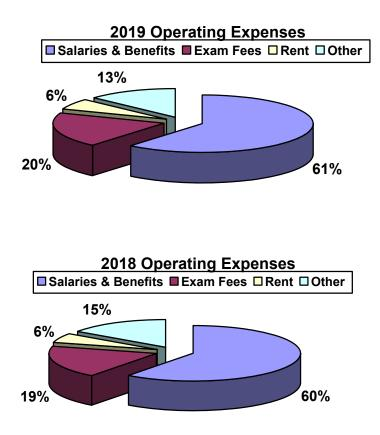
	2019	2018
Operating revenue Operating expenses	\$1,037,795 <u>1,042,529</u>	\$1,013,162 <u>1,096,359</u>
Operating income (loss) Loss on disposal of assets Investment and interest income	(4,734)	(83,197) - 3,164
Change in Net Position	\$27,228	(\$70,033)
Net Position, July 1	\$951,451	\$1,134,885
Restatement of Opening Bal.	-	(113,401)
Net Position, June 30	\$978,679	\$951,451

The sources of the Board's revenues for 2019 and 2018 are reflected in the following pie charts:





Operating expenses for 2019 and 2018 are reflected in the following pie charts:



Requests for Information

This financial report is designed to provide a general overview of the Arkansas State Board of Public Accountancy's finances for all those with an interest in its finances. Questions concerning any of the information provided in this report or requests for additional financial information should be addressed to Executive Director, Arkansas State Board of Public Accountancy, 900 West Capitol, Suite 400, Little Rock, Arkansas 72201.

A Component Unit of the State of Arkansas Statement of Net Position June 30, 2019

Assets and Deferred Outflows of Resources

Current Assets	
Cash	\$ 169,008
Investments	1,444,446
Prepaid expenses	1,824
Total current assets	1,615,278
Noncurrent Assets Capital assets, net	9,023
Total assets	1,624,301
Deferred Outflows of Resources Pension	143,865
Total assets and deferred outflows of resources	\$ 1,768,166

A Component Unit of the State of Arkansas Statement of Net Position (concluded) June 30, 2019

Liabilities, Deferred Inflows of Resources and Net Position

Current Liabilities	
Accounts payable	\$ 46,807
Accrued payroll	18,065
Accrued compensated absences - short-term	5,865
Accrued exam fees	 90,017
Total current liabilities	 160,754
Net Pension Liability	532,481
Other Long-term Liabilities	
Accrued compensated absences	 30,071
Total liabilities	 723,306
Deferred Inflows of Resources	
Pension	 66,181
Net Position	
Net investment in capital assets	14,249
Unrestricted	 964,430
Total net position	 978,679
Total liabilities, deferred inflows of resources, and net position	\$ 1,768,166

A Component Unit of the State of Arkansas Statement of Revenues, Expenses and Changes in Net Position Year Ended June 30, 2019

Operating Revenues	
Registration	\$ 616,675
Examination	324,581
Application fees	14,435
Quality review	12,650
Disciplinary, reinstatement and late fees	61,025
Background check and other	 8,429
Total revenues	 1,037,795
Expenditures	
Accounting	7,000
Advertising	5,914
Data processing and printing	7,711
Depreciation	5,226
Exam	205,835
Insurance	363
Office supplies	3,175
Other	7,898
Postage	5,023
Professional fees	26,469
Quality review	5,138
Refunds	7,594
Rent - facilities and equipment	62,943
Repairs, maintenance and expendable equipment	5,255
Salaries, wages and employee benefits	636,279
Subscriptions and dues	8,061
Telephone	2,895
Travel and conference fees - in state	6,968
Travel and conference fees - out of state	 32,782
Total operating expenses	 1,042,529

Operating Loss

(4,734)

A Component Unit of the State of Arkansas

Statement of Revenues, Expenses and Changes in Net Position Year Ended June 30, 2019

Non-operating Revenues (Expenses)	
Investment and interest income	31,962
Total non-operating revenues	31,962
Change in Net Position	27,228
Net Position, Beginning of Year	951,451
Net Position, End of Year	<u>\$ 978,679</u>

Arkansas State Board of Public Accountancy A Component Unit of the State of Arkansas Statement of Cash Flows Year Ended June 30, 2019

Operating Activities	
Receipts from customers	1,023,275
Payments to suppliers and contractors	(404,369)
Payments to employees	 (636,394)
Net cash (used in) operating activities	(17,488)
Investing Activities	
Interest income received	31,962
Purchase of fixed assets	 (5,226)
Net cash (used in) investing activities	26,736
(Decrease) in Cash and Cash Equivalents	9,248
Cash, Beginning of Year	 159,760
Cash, End of Year	\$ 169,008
Reconciliation of Operating Loss to Net Cash Provided by Operating Activities	
Operating loss	(4,734)
Adjustments to reconcile operating loss to net cash provided	
by operating activities	
Depreciation	5,226
Changes in operating assets and liabilities	-) -
Accounts payable	10,197
Accrued wages and compensated absences	(115)
Other accrued expenses	(14,520)
Net pension liability	 (13,542)
Net cash (used in) operating activities	\$ (17,488)

Arkansas State Board of Public Accountancy A Component Unit of the State of Arkansas

Notes to Financial Statements June 30, 2019

Note 1: Nature of Operations and Summary of Significant Accounting Policies

Nature of Operations and Reporting Entity

The Arkansas State Board of Public Accountancy (the Board), a Board of Arkansas State Government, was created by the Arkansas Legislature in Act 160 of 1975 to regulate the practice of public accountancy within the state. The Board consists of seven (7) governor-appointed members, of which five (5) members must be Certified Public Accountants and two (2) members must not be actively engaged in or retired from the profession of accounting. The Board receives most of its revenues from licenses and examination fees. The Board's primary functions are to issue licenses, monitor the practice of public accountancy, ensure the quality of financial reports issued to the public, and screen applicants for the Uniform Certified Public Accountant Examination.

Basis of Accounting and Presentation

The financial statements of the Board have been prepared on the accrual basis of accounting using the economic resources measurement focus. Revenues, expenses, gains, losses, assets, liabilities and deferred inflows and outflows of resources from exchange and exchange-like transactions are recognized when the exchange transaction takes place, while those from government-mandated non-exchange transactions, if any, are recognized when all applicable eligibility requirements are met.

Operating revenues and expenses include exchange transactions and program-specific, government-mandated non-exchange transactions. Government-mandated non-exchange transactions that are not program specific, investment income and interest on capital assets-related debt are included in non-operating revenues and expenses. The Board first applies restricted net position when an expense or outlay is incurred for purposes for which both restricted and unrestricted net position are available.

Use of Estimates

The preparation of financial statements in conformity with accounting principles generally accepted in the United States of America requires management to make estimates and assumptions that affect the reported amounts of assets, liabilities and deferred inflows and outflows of resources and disclosure of contingent assets and liabilities at the date of the financial statements and the reported amounts of revenues and expenses during the reporting period. Actual results could differ from those estimates.

Cash Equivalents

The Board considers all liquid investments with original maturities of three months or less to be cash equivalents. At June 30, 2019, no cash equivalents were held.

Note 1: Nature of Operations and Summary of Significant Accounting Policies (continued)

Risk Management

The Board is exposed to various risks of loss from torts; theft of, damage to and destruction of assets; business interruption; errors and omissions; employee injuries and illnesses; natural disasters; and employee health, dental and accident benefits. Commercial insurance coverage is purchased for claims arising from such matters other than employee health claims. No claims were filed or settled during the year-ended June 30, 2019.

Investments and Investment Income

Investments in U.S. Treasury bills with a remaining maturity of one year or less at time of acquisition are carried at fair value. Investment income includes interest income, realized gains and losses on investments carried at other than fair value and the net change for the year in the fair value of investments carried at fair value.

Capital Assets

Capital assets are recorded at cost at the date of acquisition. Depreciation is computed using the straight-line method over the estimated useful life of each asset. Assets under capital lease obligations and leasehold improvements are depreciated over the shorter of the lease term or their respective estimated useful lives. Furniture and equipment are being capitalized over a useful life between 3 - 10 years.

Compensated Absences

Board policies permit full-time employees to accumulate annual and sick leave benefits. Upon termination, employees are entitled to receive compensation for their unused annual accrued leave up to 30 days. Sick leave may be accrued up to one hundred twenty (120) days. Compensation up to a maximum of \$7,500 for unused sick leave is payable to employees upon retirement.

Compensated absence liabilities are computed using the regular pay and termination pay rates in effect at the balance sheet date plus an additional amount for compensation-related payments such as social security and medicare taxes computed using rates in effect at that date.

Cost-Sharing Defined Benefit Pension Plan

The Board participates in a cost-sharing multiple-employer defined benefit pension plan, the Arkansas Public Employees Retirement System, (the Plan or APERS). For purposes of measuring the net pension liability, deferred outflows of resources and deferred inflows of resources related to pensions, and pension expense, information about the fiduciary net

Note 1: Nature of Operations and Summary of Significant Accounting Policies (continued)

position of the Plan and additions to/deductions from the Plan's fiduciary net position have been determined on the same basis as they are reported by the Plan. For this purpose, benefit payments (including refunds of employee contributions) are recognized when due and payable in accordance with the benefit terms. Investments are reported at fair value.

Net Position

Net position of the Board is classified, if applicable, in four components:

<u>Net investment in capital assets</u> - consists of capital assets net of accumulated depreciation and reduced by the outstanding balances of borrowings, if any, used to finance the purchase or construction of those assets.

<u>Restricted expendable net position</u> - consists of noncapital assets that must be used for a particular purpose, as specified by creditors, grantors or donors external to the Board.

<u>Restricted nonexpendable net position</u> - consists of noncapital assets that are required to be maintained in perpetuity as specified by parties external to the Board.

<u>Unrestricted net position</u> – consists of the remaining net position that does not meet the definition of net investment in capital assets or restricted net position.

Income Taxes

As an essential government function of the state of Arkansas, the Board is generally exempt from federal and state income taxes under Section 115 of the Internal Revenue Code and a similar provision of state law. However, the Board is subject to federal income tax on any unrelated business taxable income. The Board currently has no unrelated business income.

Note 2: Deposits, Investments and Investment Income

Deposits

Custodial credit risk is the risk that in the event of a bank failure, a government's deposits may not be returned to it. The Board's deposit policy for custodial credit risk requires compliance with the provisions of state law.

Arkansas Code Annotated § 19-4-805 requires that agencies holding monies not deposited in the State Treasury, other than the institutions of higher learning, abide by the recommendations of the State Board of Finance. The State Board of Finance promulgated cash management, collateralization, and investments policies and procedures, effective October 2, 2017, as referenced in the Financial Management Guide issued by the Department of Finance and Administration for use by all state agencies.

Note 2: Deposits, Investments and Investment Income (continued)

The stated goal of state cash management is the protection of principal, while maximizing investment income and minimizing non-interest earning balances. Deposits are to be made within the borders of the State of Arkansas and must qualify for Federal Deposit Insurance Corporation ("FDIC") deposit insurance coverage.

Policy states that funds are to be in transactional and non-transactional accounts as defined in the Financial Management Guide. Funds in excess of immediate expenditure requirements (excluding minimum balances) should not remain in non-interest bearing accounts.

State Board of Finance policy states that cash funds may only be invested in accounts and investments authorized under Ark. Code Ann. §§ 19-3-510, -518. All noncash investments must be held in safekeeping by a bank or financial institution. In addition, all cash funds on deposit with a bank or financial institution that exceed FDIC deposit insurance coverage must be collateralized. Collateral pledged must be held by an unaffiliated third-party custodian in an amount at least equal to 105% of the cash funds on deposit.

At June 30, 2019, the Board's bank balances consisted of \$143,791 "Cash in Bank" and \$25,217 "Cash in State Treasury". The book value of the deposits was \$169,008. The "cash in bank" balances were fully insured as of June 30, 2019. State Treasury Management Law governs the management of funds held in the State Treasury and it is the responsibility of the Treasurer of the State to ensure these funds are adequately insured and collateralized.

Investments and Investment Income

The Board may legally invest in direct obligations of and other obligations guaranteed as to principal by the U.S. Treasury and U.S. agencies and instrumentalities.

Investment	Fair <u>Value</u>	Investment Maturity <u>Less than 1 Year</u>
U.S. Treasury Bill	\$ 1,194,421	\$ 1,194,421
Certificate of deposit	250,025	250,025
Totals	\$ <u>1,444,446</u>	\$ <u>1,444,446</u>
Investment and interest income:		
Investment income		\$ 31,854
Interest income		108
Total		\$ <u>31,962</u>

Note 2: Deposits, Investments and Investment Income (continued)

Interest Rate Risk – Interest rate risk is the risk that changes in interest rates will adversely affect the fair value of an investment. The Agency does not have a formal investment policy that limits investment maturities as a means of managing its exposure to fair value losses arising from increasing interest rates. The summary above indicates that none of the Board's investment maturities are over one year.

Credit Risk - Credit risk is the risk that the issuer or other counterparty to an investment will not fulfill its obligations. It is the Board's policy to limit its investments to those guaranteed by the U. S. government.

Custodial Credit Risk - For an investment, custodial credit risk is the risk that, in the event of the failure of the counterparty, the Board will not be able to recover the value of its investment or collateral securities that are in the possession of an outside party. All of the underlying securities for the Board's investments are held by a third party investment broker in the Board's name.

Concentration of Credit Risk - The Board places no limit on the amount that may be invested in any one issuer. At June 30, 2019, 83% of the Board's investments were in a U.S. Treasury Bill.

Note 3: Capital Assets

Capital asset activity for the year ended June 30, 2019 was:

Furniture and equipment	Beginning Balance \$ 102,682	Additions \$ -	<u>Disposals</u> \$ -	Ending <u>Balance</u> \$ 102,682
Less accumulated depreciation	<u>(88,433</u>)	<u>(5,226</u>)		<u>(93,659</u>)
Capital assets, net	\$ <u>14,249</u>	\$ <u>(5,226</u>)	\$	\$ <u>9,023</u>

Depreciation expense totaled \$5,226 for the year ended June 30, 2019.

Note 4: Operating Leases

A non-cancellable operating lease for office space expired on June 30, 2019 with a one-year option to renew. The lease may be renegotiated at the end of the term. Future minimum lease payments at June 30, 2019 were \$49,962.

Rental expense for all operating leases was \$62,943 for the year ended June 30, 2019.

Note 5: Pension Plan

Plan Description

The Board contributes to the Arkansas Public Employees' Retirement System ("APERS"), a cost-sharing multiple-employer defined benefit pension plan administered by the Board of Trustees of the Arkansas Public Employees' Retirement System. APERS provides retirement and disability benefits, annual redetermination of benefit adjustments, and survivor benefits to plan members and beneficiaries. The Constitution of Arkansas, Article 5, vests with the General Assembly the legislative power. This power includes the enactment and amendment of benefit provisions of APERS as published in Chapters 2, 3 and 4 of Title 24 of the Arkansas Code Annotated.

The Plan issues a publicly available financial report which may be obtained by contacting:

Arkansas Public Employees Retirement System 124 West Capitol, Suite 400 Little Rock, AR 72201-3704 (501) 682-7800 http://www.apers.org/publications

Benefits Provided

The Plan provides retirement, disability, and death benefits and annual adjustments to plan members and beneficiaries. The normal retirement benefit, paid on a monthly basis, is determined based on (1) the member's final average compensation (an average of the highest 36 months' earnings); and (2) the number of years of credited service. Retiree benefit increases are calculated each year on July 1 for the following 12 months. The redetermined amount is the amount of the benefit payable as of the preceding July 1, increased by 3%. Members are eligible for full retirement benefits (1) at any age with 28 years of credited service; (2) at age 65 with five years of actual service; or (3) at age 55 with 35 years of credited service as an elected official or public safety member. Members are eligible for reduced benefits (1) at any age with at least 25 years, but less than 28 years, of actual service; or (2) at age 55 with five years of actual service. Members who are defined as a public safety member are eligible for a reduced benefit with five years of actual service if the member is within 10 years of normal retirement age.

Contributions

Arkansas Code Title 24 establishes the contribution requirements of active members and participating employers. Contribution provisions applicable to the participating employers are established by the APERS' Board of Trustees and based on an independent actuary's determination of the rate required to fund the plan. For the fiscal year ended June 30, 2019, the Board's contribution rate, as a percentage of active member payrolls, was 15.32% and contributions to APERS were \$71,621.

June 30, 2019

Note 5: Pension Plan (continued)

APERS consist of both a contributory plan and a noncontributory plan. The contributory plan has been in effect since 1957 and is available to all persons who became members prior to January 1, 1978. The noncontributory plan was created by Act 793 of 1977 and was effective January 1, 1978. It automatically applied to all members hire from January 1, 1978 to June 30, 2005. Act 2084 of 2005 requires that, beginning July 1, 2005, all new hires become contributory members and are required to contribute 5% of their earnings to APERS. Previous noncontributory members were given the opportunity to become contributory members, if so elected, by December 13, 2005. During a member's participation in the APERS deferred retirement option plan (DROP), the employer continues to make contributions and the employee ceases to make contributions.

Pension Liabilities, Pension Expense, and Deferred Outflows of Resources and Deferred Inflows of Resources Related to Pensions

At June 30, 2019, the Board reported a liability of \$532,481, for its proportionate share of the net pension liability. The net pension liability was measured as of June 30, 2018, and the total pension liability used to calculate the net pension liability was determined by an actuarial valuation as of that date. The Board's proportion of the net pension liability was based on a projection of the Board's long-term share of contributions to the pension plan relative to the projected contributions of all participating employers, actuarially determined. At June 30, 2018, the Board's proportion was 0.02413857%, which was a decrease of .00072573% from its proportion measured as of June 30, 2017.

For the year ended June 30, 2019, the Board recognized pension expense of \$81,763. At June 30, 2019, the Board reported deferred outflows or resources and deferred inflows of resources related to pensions from the following sources:

	Deferred Outflows of <u>Resources</u>	Deferred Inflows of <u>Resources</u>
Differences in expected and actual experience	\$ 8,468	\$ 5,590
Net difference between projected and actual		
investment earnings on investments		13,474
Changes in assumptions	60,585	32,930
Changes in proportion and differences between		
employer contributions and proportionate		
share of contributions	3,191	14,187
Contributions subsequent to the measurement date	71,621	
Totals	\$ <u>143,865</u>	\$ <u>66,181</u>

June 30, 2019

Note 5: Pension Plan (continued)

At June 30, 2019, the Board reported \$71,621 as deferred outflows of resources related to pensions resulting from Board contributions subsequent to the measurement date that will be recognized as a reduction of the net pension liability in the year ending June 30, 2020.

Actuarial Assumptions

The total pension liability, net pension liability, and certain sensitivity information was determined by an actuarial valuation at June 30, 2018. The significant assumptions used in the valuation and adopted by the APERS Board of Trustees, were as follows:

Valuation	June 30, 2018
Actuarial cost method	Entry age normal
Discount rate	7.15%
Inflation rate	3.25%
Salary increases	3.25% - 9.85%
Investment rate of return	7.15%

Mortality rates were based on the RP-2014 weighted generational mortality tables for healthy annuitant, disability, or employee death in service, as applicable. The tables applied credibility adjustments of 135% for males and 125% for females and were adjusted for fully generational mortality improvements using Scale MP-2017.

The actuarial assumptions used in the June 30, 2018 actuarial valuation were based on the results of an actuarial experience study for the period of July 1, 2012 through June 30, 2017.

The long-term expected rate of return on pension plan investments was determined using a building-block method in which best-estimate ranges of expected future real rates of return (expected returns, net of pension plan investment expense and inflation) are developed for each major asset class. These ranges are combined to produce the long-term expected rate of return by weighting the expected future real rates of return by the current asset allocation percentage and by adding expected price inflation. Best estimates of arithmetic real rates of return for the 10-year period from 2018 - 2027 were based upon capital market assumptions provided by the plan's investment consultant. For each major asset class included in the plan's current asset allocation at June 30, 2018, these best estimates are summarized in the following table:

Asset Class	Target <u>Allocation</u>	Long-term Expected Real <u>Rate of Return</u>
Broad domestic equity	37%	5.97%
International equity	24	6.07
Real assets	16	4.59
Absolute return	5	3.15
Domestic fixed	18	.83

100%

June 30, 2019

Note 5: Pension Plan (continued)

Discount Rate

The discount rate used to measure the total pension liability was 7.15% for the actuarial study completed as of June 30, 2018. The projection of cash flows used to determine the discount rate assumed that employee contributions will be made at the current contribution rate and that participating employer contributions will be made at contractually required rates, actuarially determined. Based on those assumptions, the pension plan's fiduciary net position was projected to be available to make all projected future benefit payments of current active and inactive employees. Therefore, the long-term expected rate of return on pension plan investments was applied to all periods of projected benefit payments to determine the total pension liability.

Sensitivity of the Board's Proportionate Share of the Net Pension Liability to Changes in the Discount Rate

The Board's proportionate share of the net pension liability has been calculated using a discount rate of 7.15%. The following presents the Board's proportionate share of the net pension liability calculated using a discount rate 1% higher and 1% lower than the current rate.

	1% <u>Decrease</u>	Current Discount <u>Rate</u>	1% <u>Increase</u>
Current discount rate 7.15%	\$ <u>870,580</u>	\$ <u>532,481</u>	\$ <u>253,577</u>

Pension Plan Fiduciary Net Position

Detailed information about the pension plan's fiduciary net position is available in the separately issued APERS financial report found at http://www.apers.org.

Note 6: Disclosures About Fair Value of Assets

Fair value is the price that would be received to sell an asset or paid to transfer a liability in an orderly transaction between market participants at the measurement date. Fair value measurements must maximize the use of observable inputs and minimize the use of unobservable inputs. There is a hierarchy of three levels of inputs that may be used to measure fair value:

- Level 1 Quoted prices in active markets for identical assets or liabilities
- Level 2 Observable inputs other than Level 1 prices, such as quoted prices for similar assets or liabilities; quoted prices in markets that are not active; or other inputs

Arkansas State Board of Public Accountancy A Component Unit of the State of Arkansas

Notes to Financial Statements

June 30, 2019

Note 6: Disclosures About Fair Value of Assets (continued)

that are observable or can be corroborated by observable market data for substantially the full term of the assets or liabilities

Level 3 Unobservable inputs supported by little or no market activity and are significant to the fair value of the assets or liabilities

Investments

Where quoted market prices are available in an active market, securities are classified within Level 1 of the valuation hierarchy. If quoted market prices are not available, then fair values are estimated by using quoted prices of securities with similar characteristics or independent asset pricing services and pricing models, the inputs of which are market-based or independently sourced market parameters, including, but not limited to, yield curves, interest rates, volatilities, prepayments, defaults, cumulative loss projections and cash flows. Such securities are classified in Level 2 of the valuation hierarchy. In certain cases, where Level 1 or Level 2 inputs are not available, securities are classified within Level 3 of the hierarchy. The Board's U. S. Treasury bill held as of June 30, 2019 is considered a Level 2 investment.

Required Supplementary Information

A Component Unit of the State of Arkansas Schedules of Required Supplementary Information Schedule of the Board's Proportionate Share of the Net Pension Liability Arkansas Public Employees Retirement System

	As of June 30								
		2018		2017		2016		2015	 2014
Board's proportion of the net pension liability	0.	02413857%		0.02486430%		0.02511359%		0.02456366%	0.24646070%
Board's proportionate share of the net pension liability	\$	532,481	\$	642,528	\$	600,553	\$	452,397	\$ 349,706
Board's covered-employee payroll	\$	452,142	\$	436,101	\$	439,963	\$	431,597	\$ 430,899
Board's proportionate share of the net pension liability as a percentage of its covered employees payroll		118%		147%		137%		105%	81%
Plan fiduciary net position as a percentage of the total pension liability		79.59%		75.65%		75.50%		80.39%	84.15%

Note : This schedule is presented to illustrate the requirement to show information for 10 years. However, until a full 10-year trend is completed under the provisions of GASB 68, the Board will present available information.

A Component Unit of the State of Arkansas Schedule of Contributions Arkansas Public Employees Retirement System

	As of June 30								
		2018		2017		2016		2015	 2014
Contractually required contribution	\$	66,691	\$	64,979	\$	66,038	\$	64,327	\$ 64,839
Contributions related to the contractually required contribution		66,691		64,979		66,038		64,327	 64,839
Contribution deficiency	\$	-	\$	-	\$	-	\$		\$
Board's covered employee payroll	\$	452,142	\$	436,101	\$	439,963	\$	431,597	\$ 430,899
Contributions as a percentage of covered employee payroll		14.75%		14.90%		15.01%		14.90%	15.05%

Note : This schedule is presented to illustrate the requirement to show information for 10 years. However, until a full 10-year trend is completed under the provisions of GASB 68, the Board will present available information.

Bell Foster Johnson & Watkins, LLP

Certified Public Accountants

Independent Accountants' Report on Internal Control over Financial Reporting and on Compliance and Other Matters Based on an Audit of Financial Statements Performed In Accordance with *Government Auditing Standards*

To the Board of Directors Arkansas State Board of Public Accountancy

We have audited, in accordance with the auditing standards generally accepted in the United States of America and the standards applicable to financial audits contained in *Government Auditing Standards* issued by the Comptroller General of the United States, the financial statements of the Arkansas State Board of Public Accountancy (the "Board"), which comprise the statement of net position as of June 30, 2019, and the related statements of revenues, expenses and changes in net position and cash flows for the year then ended, and the related notes to the financial statements, and have issued our report thereon dated September 18, 2020.

Internal Control over Financial Reporting

In planning and performing our audit of the financial statements, we considered the Arkansas State Board of Public Accountancy's internal control over financial reporting (internal control) to determine the audit procedures that are appropriate in the circumstances for the purpose of expressing our opinion on the financial statements, but not for the purpose of expressing an opinion on the effectiveness of the Arkansas State Board of Public Accountancy's internal control. Accordingly, we do not express an opinion on the effectiveness of the Arkansas State Board of Public Accountancy's internal control.

A *deficiency in internal control* exists when the design or operation of a control does not allow management or employees, in the normal course of performing their assigned functions, to prevent, or detect and correct, misstatements on a timely basis. A *material weakness* is a deficiency, or a combination of deficiencies, in internal control, such that there is a reasonable possibility that a material misstatement of the entity's financial statements will not be prevented, or detected and corrected on a timely basis. A *significant deficiency* is a deficiency, or a combination of deficiencies, in internal control that is less severe than a material weakness, yet important enough to merit attention by those charged with governance.

Our consideration of internal control was for the limited purpose described in the first paragraph of this section and was not designed to identify all deficiencies in internal control that might be material weaknesses or significant deficiencies. Given these limitations, during our audit we did not identify any deficiencies in internal control that we consider to be material weaknesses. However, material weaknesses may exist that have not been identified.

Compliance and Other Matters

As part of obtaining reasonable assurance about whether the Arkansas State Board of Public Accountancy's financial statements are free from material misstatement, we performed tests of its compliance with certain provisions of laws, regulations, contracts, and grant agreements,



noncompliance with which could have a direct and material effect on the determination of financial statement amounts. However, providing an opinion on compliance with those provisions was not an objective of our audit, and accordingly, we do not express such an opinion. The results of our tests disclosed no instances of noncompliance or other matters that are required to be reported under *Government Auditing Standards*.

Purpose of this Report

The purpose of this report is solely to describe the scope of our testing of internal control and compliance and the results of that testing, and not to provide an opinion on the effectiveness of the organization's internal control or on compliance. This report is an integral part of an audit performed in accordance with *Government Auditing Standards* in considering the organization's internal control and compliance. Accordingly, this communication is not suitable for any other purpose.

BELL FOSTER JOHNSON + WATKINS, LAP

Little Rock, Arkansas September 18, 2020